## How to access and check the contents of your online portfolio in PebblePad

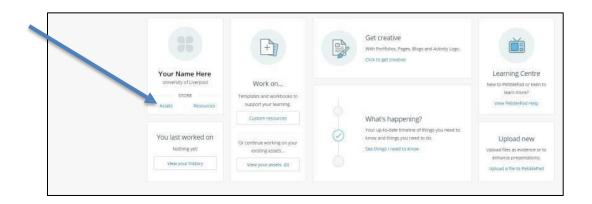
1. Click <u>here</u> to access your HEAR e-portfolio. You will be directed to a page that looks like the image below:

🕂 PebblePad	
Please select your organisation           Abertay University           Choose organisation	

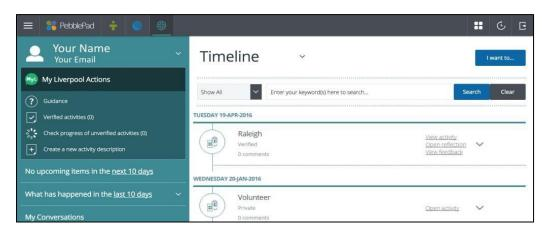
2. Choose **'University of Liverpool'** from the drop-down box. You will then see the page below:

<b>#</b> PebblePad	
LIVERPOOL	
To login, please enter your details:  Thave an IT account at this organisation Thave a guest account for PebblePad.  Login to Pebble+ Cogin to Pebble+ Cogin or ge straight to ATLAS	
Login Options     View our terms & conditions	

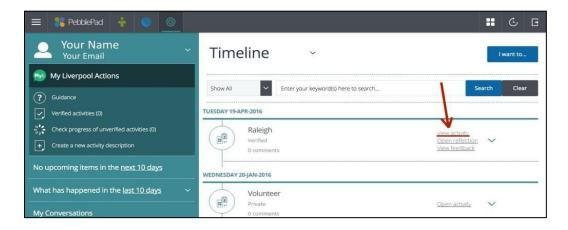
- 3. Make sure that the option stating **'I have an IT account at this organisation'** is selected before clicking the 'Login to Pebble+' button.
- 4. Enter your usual MWS username and password.
- 5. You may then arrive at a 'Welcome to Pebble Pad' page if it is your first visit which you can close.
- 6. You will then land on the homepage for Pebble. To access your HEAR e-portfolio click on the **'Assets'** option as shown below:



7. You will be taken to a screen which looks something like the one below. Under your timeline should be the titles of any verified co- or extra- curricular activities that you have taken part in and that have been entered into the system. Not all activities are eligible to be included so if you have not took part in any such activities, this section is likely to be empty.



8. Click 'View activity' to see the details and check that this is a role/activity which you have undertaken.



**Please note** - The activity descriptions have been carefully worded to illustrate the main elements of the role/activity. It is not possible to alter the description of the activity as we are limited to the amount of text that can appear on the Higher Education Achievement Report (HEAR).

If the activities listed on your timeline are all correct, you don't need to take any further action at this point in time.

However, if there is an activity on your timeline that you do not recognise, or you think there is an activity missing, or you spot some other error, then please follow this **FAQ** which should answer your query or direct you to the appropriate contact who will help.

As previously mentioned, not all activities are eligible to be included on the HEAR. The latest list of verified activities which can be included can be found <u>here</u>.

Updated: 1<sup>st</sup> March 2024